





Schedule 'A' Company under Ministry of Defence, Govt. of India

Defence & Aerospace | Mining & Construction | Rail & Metro

Ref: CS/SE/407

05.12.2023

National Stock Exchange of India Limited	The BSE Limited
Listing Compliance Department	Listing Compliance Department
Exchange Plaza, Bandra - Kurla Complex	P.J. Towers, 26 <sup>th</sup> Floor,
Bandra (East),	Dalal Street,
MUMBAI - 400 051	MUMBAI - 400 001
Symbol: BEML	Scrip Code: 500048

Dear Sir / Madam,

Sub: Presentation and Audio recording of Investors meet - under Regulation 30 of SEBI (LODR) Regulations, 2015 – Reg.

Please find enclosed herewith a copy of Presentation made at the Investors meet (one-to-one and group meeting) hosted by Stock Broker M/s Elara Capital on Tuesday, 05<sup>th</sup> December, 2023 at Mumbai.

Please also find link of Audio recording of Group Investor meet.

https://www.bemlindia.in/wp-content/uploads/2023/12/Audio\_Recording\_05Dec2023.mp4

Thanking you.

Yours faithfully For BEML LIMITED

Jai Gopal Mahajan Company Secretary & Compliance officer



## Investors Meet

5<sup>th</sup> December 2023

www.bemlindia.in





Statements in this presentation describing the Company's performance may be "forward looking statements" within the meaning of applicable securities laws and regulations. Actual results may differ materially from those directly or indirectly expressed, inferred or implied.

Important factors that could make a difference to the Company's operations include, among others, economic conditions affecting demand/supply and price conditions in the domestic and overseas markets in which the Company operates, changes in or due to the environment, Government regulations, laws, statutes, judicial pronouncements and/or other incidental factors.



Z

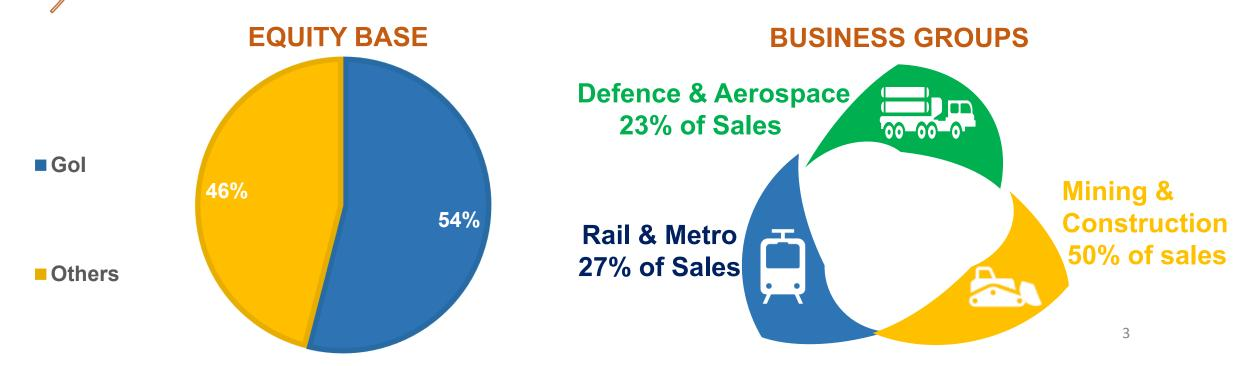


## **About BEML Limited**



A Mini Ratna 'Category 1' Company under the Ministry of Defence, Govt. of India.

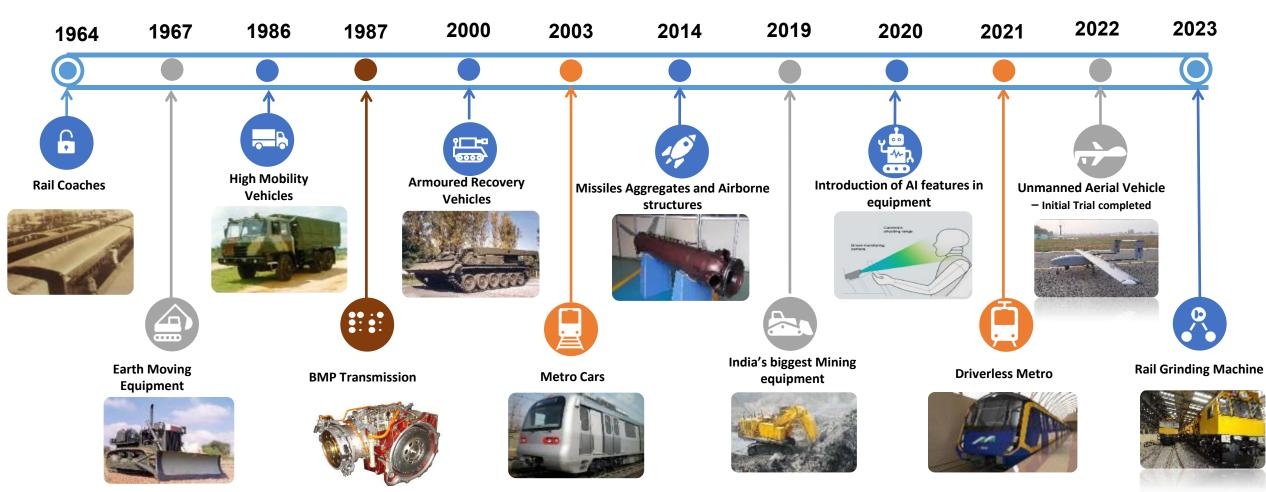
Serves Core Sectors of Economy: Defence & Aerospace, Coal, Mining, Steel, Cement, Power, Irrigation, Construction, Infrastructure, Railways and Metro Transportation System.







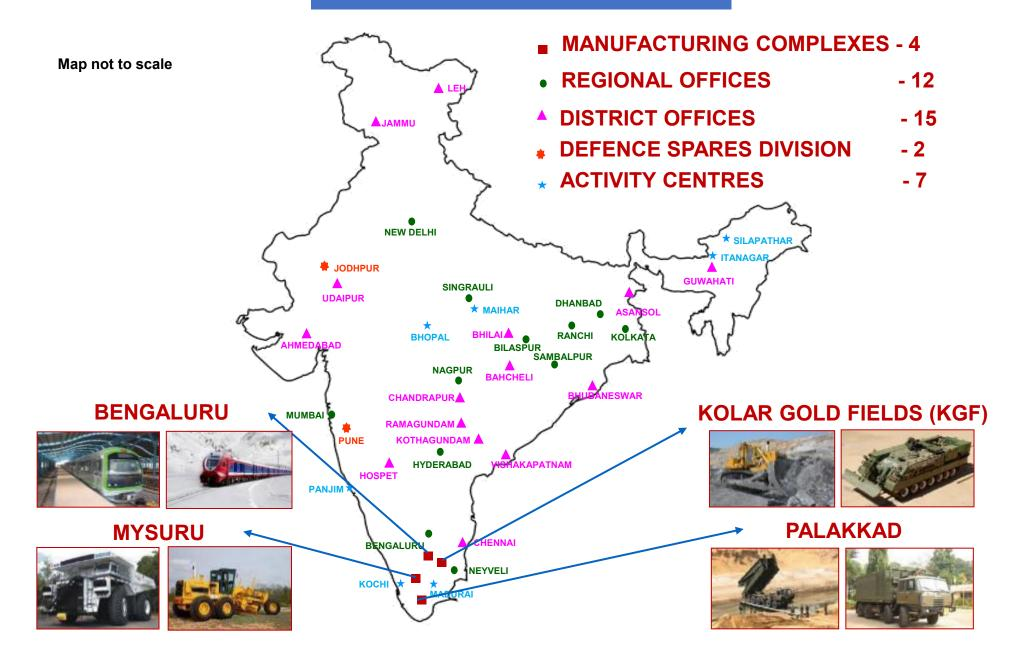






#### PAN INDIA - NETWORK







 $\succ$ 

 $\geq$ 

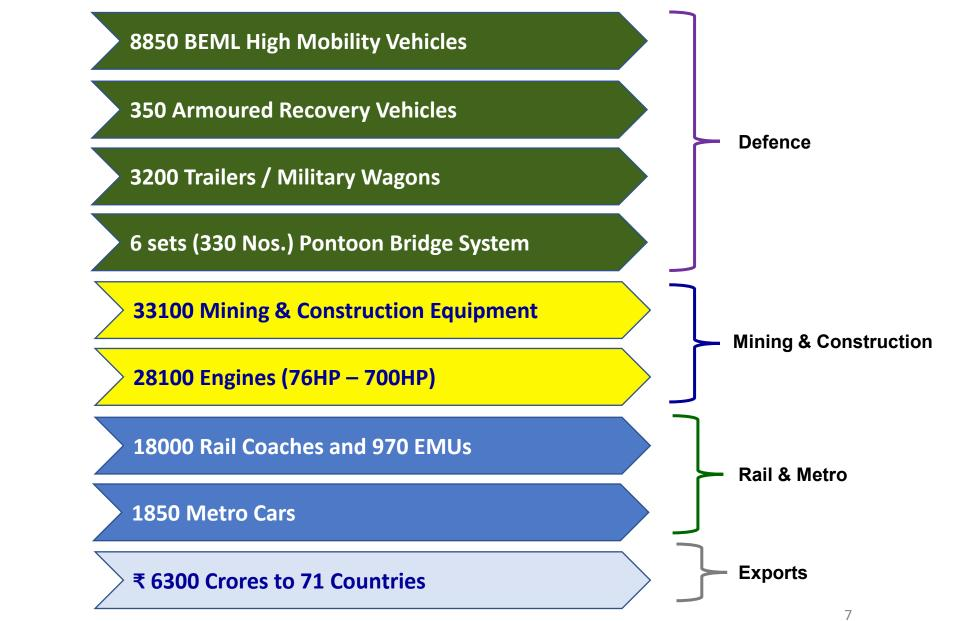
## Major Products Manufactured by BEML Limited

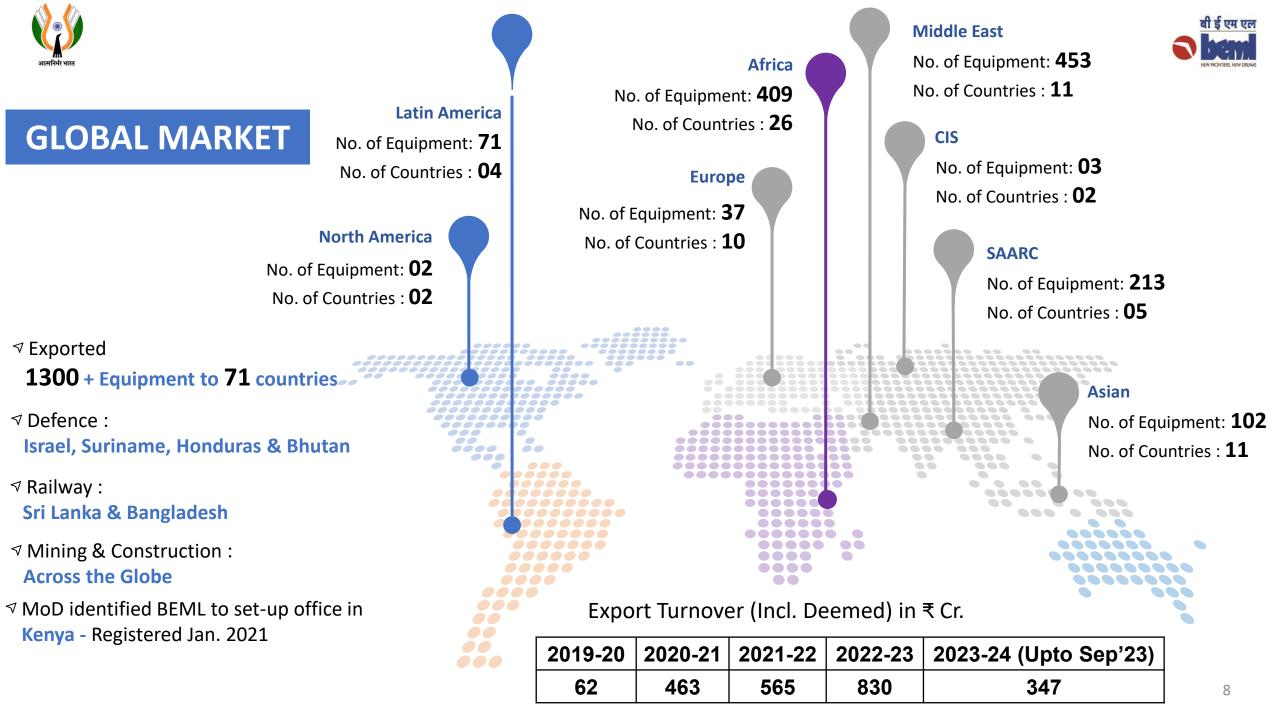


DEFENCE & AEROSPAC	E	MINING & CONSTRUCTION	RAIL & METRO
High Mobility Vehicles (HMV) Bridge Systems Missile Launchers		> Bull Dozers (90 – 860 FHP)	<ul> <li>Metro Cars - Delhi, Bengaluru, Jaipur, Kolkata, Mumbai (Driverless)</li> </ul>
<ul> <li>Radar Systems</li> <li>Combat Mobility Vehicles</li> <li>Armoured Recovery Vehicle</li> </ul>		Dumpers (35 Ton–205 Ton)	<ul> <li>Electrical Multiple Units</li> </ul>
<ul> <li>Armoured Repair &amp; Recovery vehicle</li> <li>Mine Ploughs</li> <li>Aggregates</li> </ul>	-00000	> Excavators (0.3 - 12 Cu.m)	
<ul> <li>BMP Transmission</li> <li>Ejector &amp; Air Cleaner</li> <li>Hull for T-72</li> </ul>		> Shovels / Walking Dragline	Maintenance Vehicles – Diesel Electric Tower Car, Rail Grinding Machine, Catenary Maintenance
Aircraft Towing tractors Aircraft Weapon Loader		> Water Sprinklers (28000 – 70000 Litres)	Vehicle
Ground Support & Handling Equp. Tank Transportation Trailers Milrail Wagons		<ul> <li>Motor Graders</li> <li>(137, 145 &amp; 285 HP)</li> </ul>	
Rocket Motor Casings for Missile Airborne Structure & Assemblies Construction eqpt to E-in-C, DGBR		<ul> <li>&gt; Front End Loaders</li> <li>&gt; Backhoe Loader</li> </ul>	<ul> <li>Passenger Coaches</li> <li>Treasury Vans</li> </ul>
		Pipe Layers / Wheeled Dozers / Tyre Handlers / Under Ground Mining Equipment	6





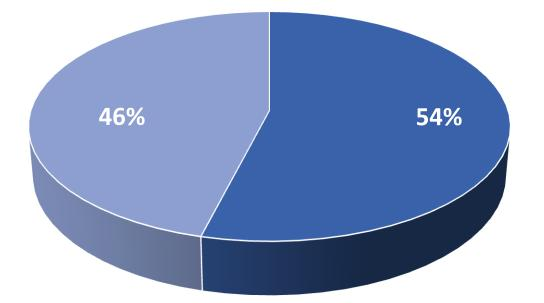






#### SHARE HOLDING PATTERN





■ Gol ■ Others

Category	As on 31.03.2023	As on 30.11.2023
Government of India	54.03%	54.03%
Mutual Funds	17.75%	17.02%
Resident Individuals	15.95%	15.22%
Foreign Portfolio - Corp	5.45%	7.51%
Bodies Corporates	2.42%	2.24%
Qualified Institutional Buyer	1.45%	1.26%
Non-Resident Indians	0.88%	0.80%
HUF	0.54%	0.57%
Alternative Investment Fund	0.52%	0.45%
Trusts	0.45%	0.19%
Non Resident Indian Non Repartriable	0.35%	0.37%
IEPF	0.17%	0.17%
Others	0.04%	0.17%
Total	100.00%	100.00%



#### **KEY HIGHLIGHTS**



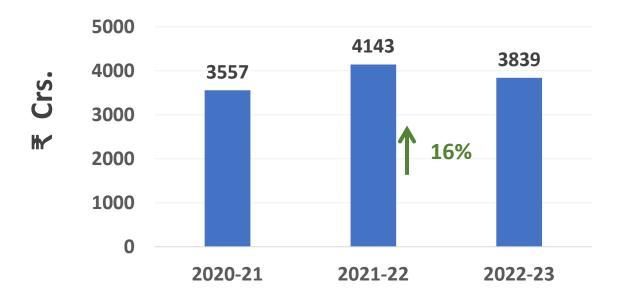
PARTICULARS	Unit	2020-21	2021-22	2022-23	Sep-22	Sep-23
Market Capitalization	Rs. Cr.	5228	7566	5235	6184	9653
Share Price (as on end period)	Rs.	1255	1817	1257	1485	2318
Net Worth	Rs. Cr.	2224	2307	2395	2166	2342
Working Capital	Rs. Cr.	2774	2822	2480	2282	2410
Manpower	No.	6053	5573	5197	5288	4977
Gross Margin %	%	5.70%	7.75%	10.13%	-0.81%	1.35%
R&D Exp	Rs. Cr.	133	103	75	39	44
R&D Exp as % of Sales	%	3.73%	2.48%	1.95%	2.69%	2.95%
Sales from R&D Developed products	%	69%	88%	76%	82%	75%
Sales on Competition Mode %	%	74%	71%	73%	65%	68%
Outsourcing as % of VoP	%	49%	51%	48%	39%	43%
Procurement from MSME to total domestic procurement	%	30%	32%	32%	34%	33%
CSR as % of PBT	%	4%	3%	4%	3%	1%
Green Energy for Captive Consumption	%	94%	85%	91%	95%	95%



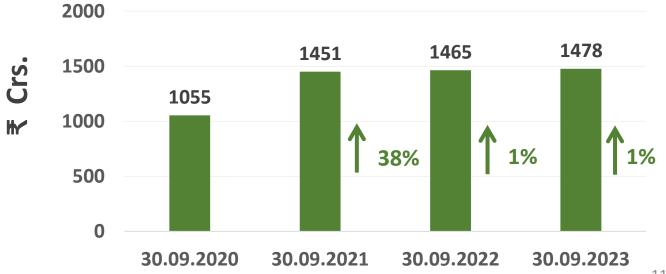
#### SALE OF PRODUCTS & SERVICES



#### <u>Annual</u>

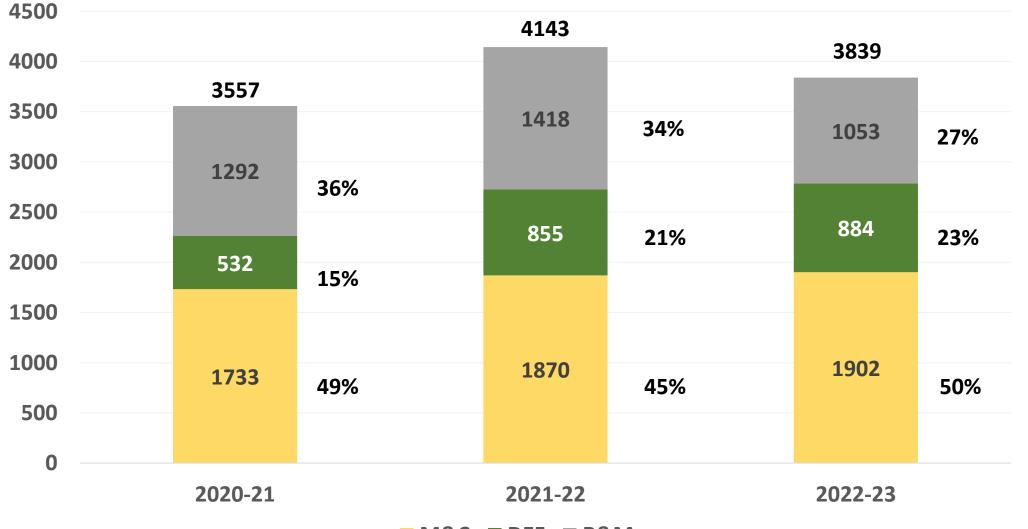










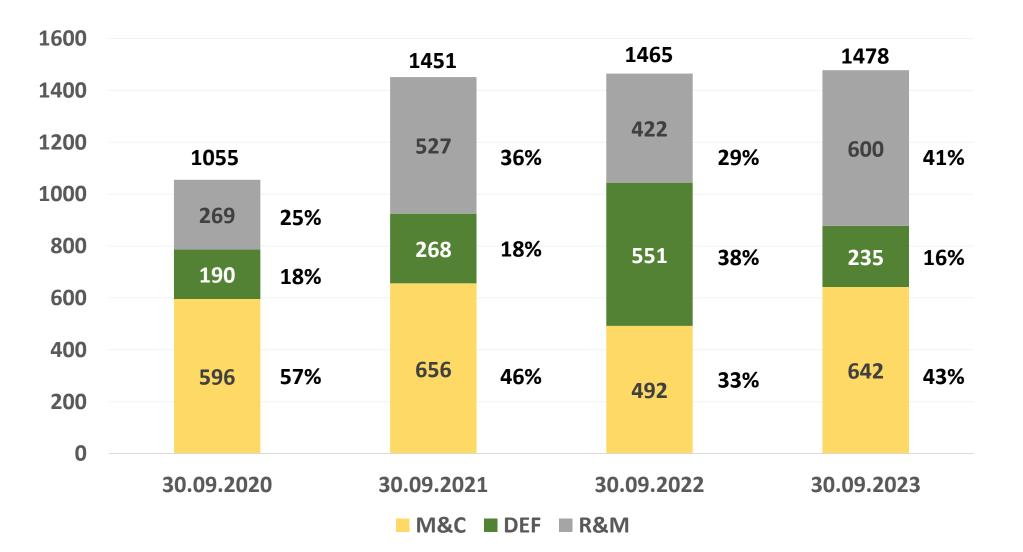


■ M&C ■ DEF ■ R&M





₹ Crs.



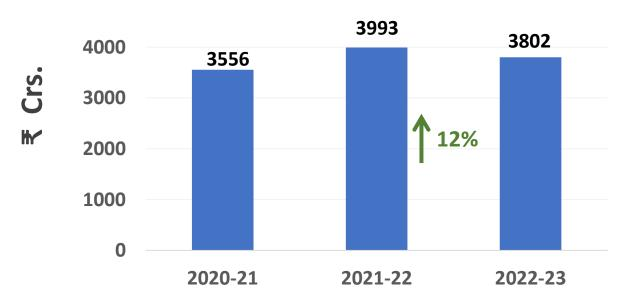


#### VALUE OF PRODUCTION

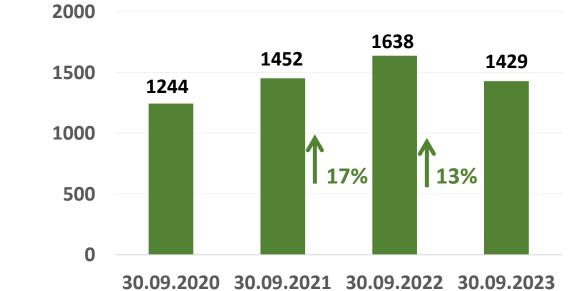
Crs.



#### **Annual**





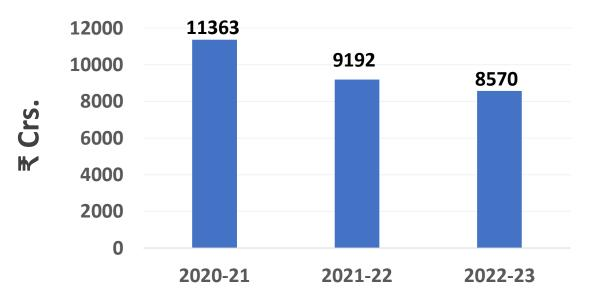




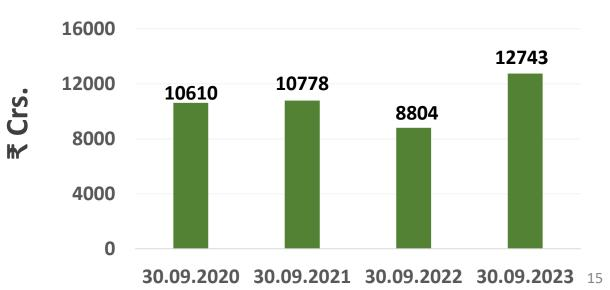




#### **Annual**







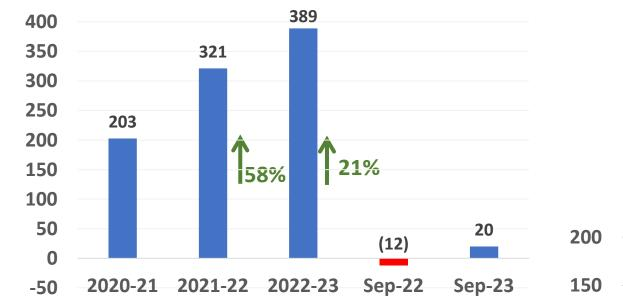


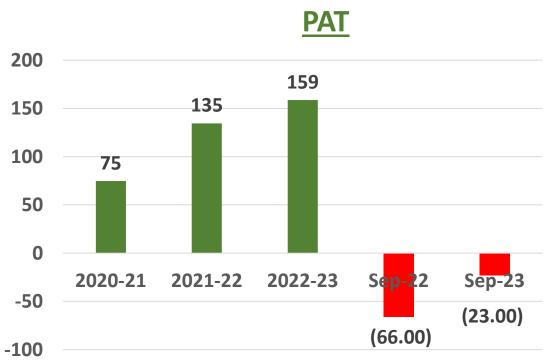
₹ Crs.

Crs.



#### **Gross Margin**

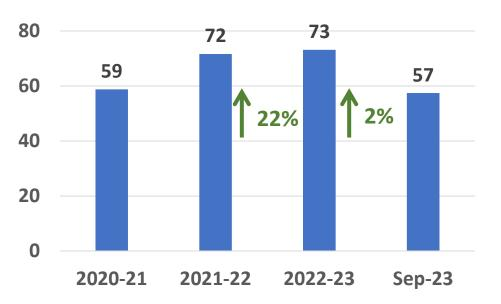




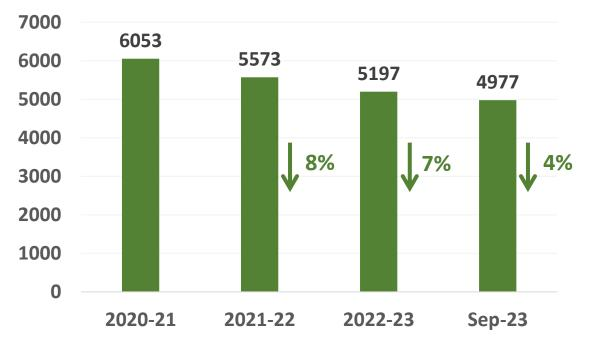




#### **VoP per Employee (₹ in Lakh)**



#### **Manpower**

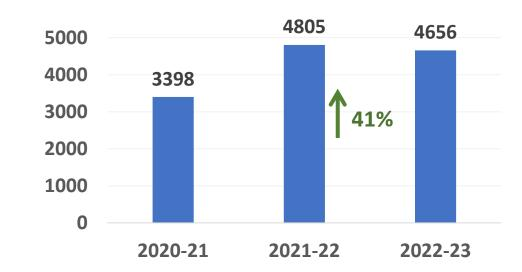




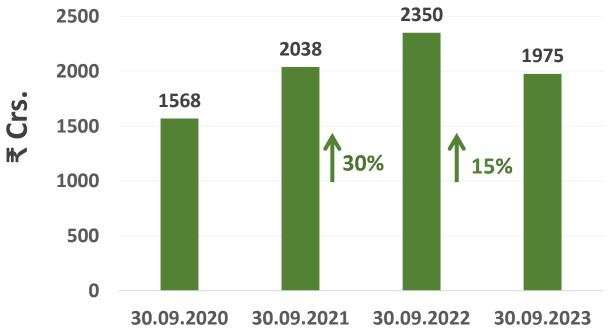
₹ Crs.



#### <u>Annual</u>



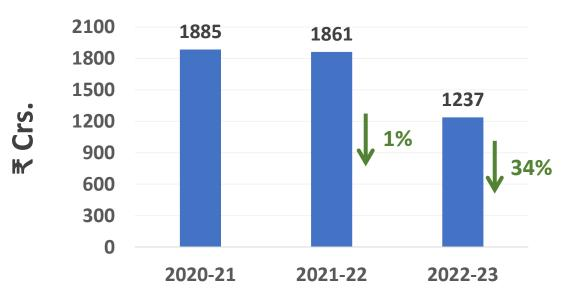
#### Half-Year



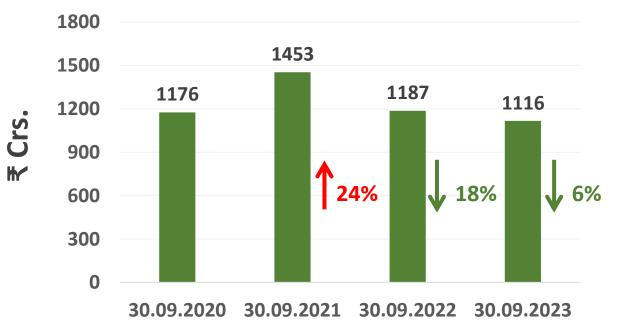




#### **Annual**



**Half-Year** 

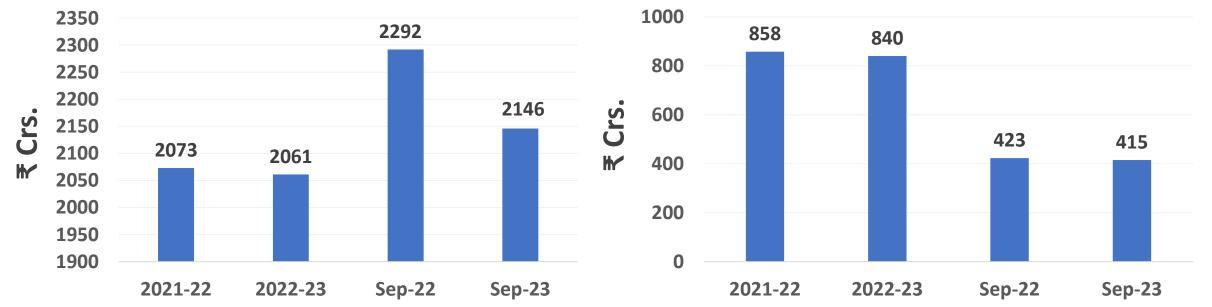




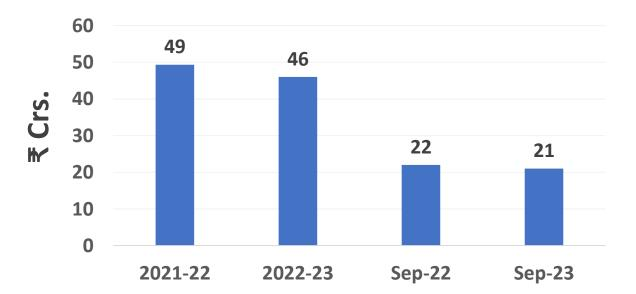
#### Inventory

**Employee Cost** 





**Finance Cost** 











Earth Moving Division, KGF

#### Engine Division, Mysuru





# धन्यवाद